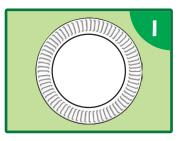
Pattern Jewellery

You will need:

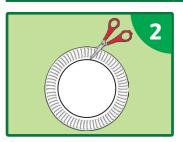
- paperplates (one perchild)scissors
- paint or felt-tip pens
- paintbrush

pencil

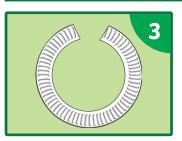




Draw a large circle in the middle of your paper plate (some paper plates already have a circular shape on them).



Cut a slit from the edge of the plate to the edge of the circle, then cut the circle out to leave a collar shape.



Cut about 2cm off one of the ends of the collar.



In pencil, draw a pattern on your plate.



Use brightly coloured paint or felt-tip pens to colour your design.